

# **LAMB ELECTRIC**

Model: 116596-13

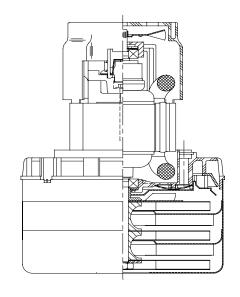
116596-29\*

### **DESCRIPTION**

- Three stage
- 36 volts
- 5.7"/145 mm diameter
- Double ball bearings
- Single speed
- ACUSTEK® low-noise peripheral bypass discharge
- Thermoset fan end bracket
- Aluminum commutator bracket

### **DESIGN APPLICATION**

- Equipment operating in environments requiring separation of working air from motor ventilating air
- Designed to handle clean, dry, filtered air only

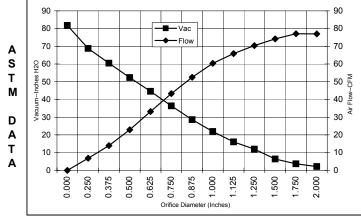


#### **SPECIAL FEATURES**

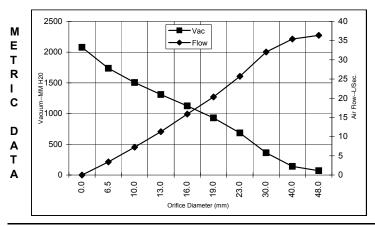
- Suitable for 36 volt DC operation
- UL recognized, category PRGY2 (E47185)
- Provision for grounding
- Epoxy painted fan case
- Patented air seal bearing construction. U.S. Patent #4,088,424
- ACUSTEK® low-noise design, U.S. Patent #1,417,200
- The Lamb Electric motor line offers a wide range of performance levels to meet design needs
- \* Model 116596-29 features inlet tube 1.5" diameter x 1.0" long

## **TYPICAL MOTOR PERFORMANCE.\***

(At 36 volts DC, test data is corrected to standard conditions of 29.92 Hg, 68° F.)



Orifice	Amps	Watts	RPM	Vac Flow		Air
(Inches)		(ln)		(In.H2O)	(CFM)	Watts
2.000	17.5	646	13890	2.1	77.0	19
1.750	17.6	646	13950	3.7	77.1	33
1.500	17.7	651	13815	6.4	74.2	57
1.250	17.9	657	13685	12.0	70.4	100
1.125	18.0	659	13655	16.1	65.9	125
1.000	18.0	661	13610	21.9	60.4	156
0.875	17.9	657	13680	28.6	52.5	177
0.750	17.5	643	13925	36.4	43.3	185
0.625	16.7	614	14325	44.6	33.2	174
0.500	15.7	575	14925	52.4	22.9	141
0.375	14.4	530	15760	60.5	14.0	99
0.250	13.4	489	16690	68.8	6.9	56
0.000	12.4	454	17710	81.8	0.0	0



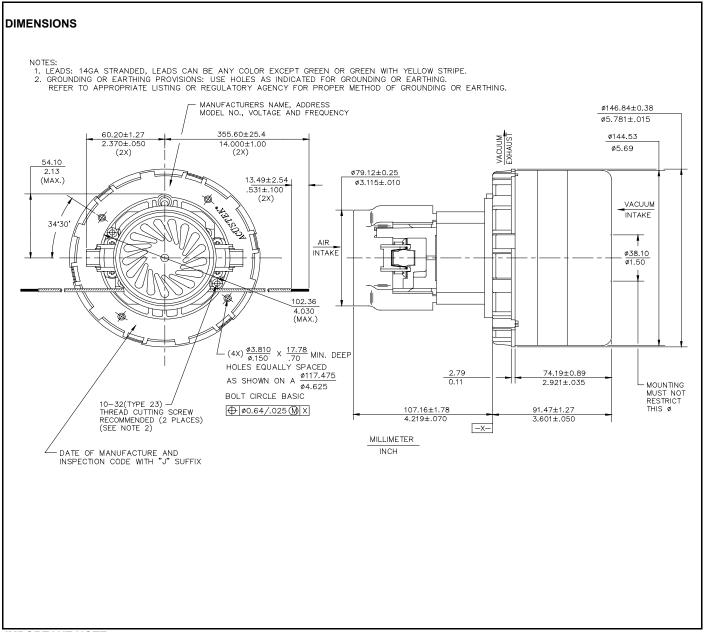
	1					
Orifice	Amps	Watts	RPM	Vac	Flow	Air
(mm)		(ln)		(mm H2O)	(L/Sec)	Watts
48.0	17.6	646	13916	72	36.4	25
40.0	17.7	650	13856	142	35.4	50
30.0	17.9	658	13669	362	32.1	114
23.0	17.9	658	13663	684	25.7	172
19.0	17.4	642	13933	929	20.3	185
16.0	16.7	615	14309	1125	15.9	174
13.0	15.8	579	14865	1311	11.3	144
10.0	14.6	537	15635	1506	7.2	105
6.5	13.4	491	16644	1737	3.4	58
0.0	12.4	454	17710	2078	0.0	0

Note: Metric performance data is calculated from the ASTM data above.

<sup>\*</sup> Data represents performance of a typical motor sampled from a large production quantity. Individual motor data may vary due to normal manufacturing variations.

Test Specs:	36 volts	Minimum Sealed Vacuum:	70.0"	ORIFICE:	7/8 "	Minimum Vacuum:	26.0"	Maximum Watts:	738

PRODUCT BULLETIN 116596-13/29



IMPORTANT NOTE: Pictorial and dimensional data are subject to change without notice. Contact factory for current revision levels.

WARNING When using AMETEK Lamb Electric bypass motors in machines that come in contact with foam, liquid (including water), or other foreign substances, the machine must be designed and constructed to prevent those substances from reaching the fan system, motor housing, and electrical components. Lamb Electric vacuum motors other than hazardous duty models should not be applied in machines that come in contact with dry chemicals or other volatile materials. Failure to observe these precautions could cause flashing (depending on volatility) or electrical shock which could result in property damage and severe bodily injury, including death in extreme cases. All applications incorporating Lamb Electric motors should be submitted to appropriate organizations or agencies for testing specifically related to the safety of your equipment.

**AMETEK/Lamb Electric Division** 627 Lake Street Kent. Ohio 44240 U.S.A.

Tel: (330) 673-3451 Fax: (330) 673-8994

Ametek GmbH P. O. Box 1251 D-71667 Marbach Germany

Phone: +49-714-484-9512 Fax: + 49-714-484-9513

**AMETEK/Singapore Private Limited** 10 Ang Mo Kio Street 65 # 05-12 Techpoint Singapore 2056

Tel: + 65-484-2388 Fax: + 65-481-6588